
Rolling Drawer Cabinet Specification Sheet SMS-01-V81-R5BCD





"R" MOBILE CABINET

The "R" mobile cabinet is one of the safest on the market. The Lock-In mechanism is activated with one hand, leaving the other free. All of this, thanks to a simple upwards tilting of the ergonomic drawer handle.

In addition, it is very easy to modify the configuration of the cabinet: drawer order can be changed at any time. Our specialists will be very pleased to assist you in adapting a cabinet specific to your needs, with a customized configuration to meet your customer's requirements.

The "R" mobile cabinet, with its industrial quality construction, is definitely one of the strongest and most durable on the market. Our Research & Development department have put the cabinet through capacity, impact and general wear and tear trials. Equipped with high-quality casters, the cabinet was designed for intensive use in hostile work environments. Its distinctive look and design (industrial design patented), make it unique.

An impressive number of accessories to complete and complement your cabinet are available. We offer a selection of five different tops, two types of handles (on the front and on the side), foldaway shelves as well as hanging side cabinets. In addition, you no longer have to worry about making future changes as your business grows and your needs evolve, with Rousseau's easy retrofit accessories.


The unique shape of the "R" drawer is a Rousseau Metal Inc. trademark.



Advantages



The integrated Lock-In mechanism is easily activated with one hand (right or left).



The full-width ergonomic handle ensures a smooth and comfortable motion when opening the drawer.



A variety of drawer accessories are available, such as: partitions, dividers, plastic bins, protective foam, etc.



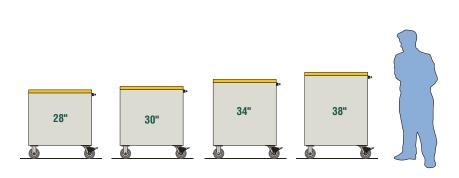
Polyurethane casters with high quality roller bearing systems make moving the cabinet easy and do not leave marks. Totallock brake available.



Several housing accessories are available such as : foldaway shelves, hanging side cabinets, laminated wood tops, etc.

General Dimensions

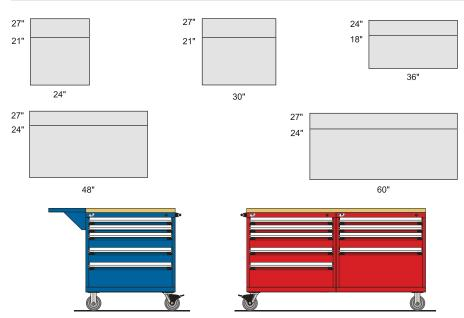
Available Heights



NOTE Total height indicated includes 6" casters and 1 3/4" thick top.

Index Page(s) "R" Heavy-Duty Mobile Cabinet 30 - 31 32 - 35 Proposals 36 - 38 Accessories 39 - 42 Components Smart Compact Mobile "L" Cabinet 43 Proposals 44 - 45 46 - 47 Accessories Components 48 - 49

Width x Depth







Proposals

Shown here are several of the most popular mobile modular cabinet models.

The 24" W cabinet models include 4" casters; 2" swivel with total-lock brake system and 2 rigid. Proposals include an econo lock-in mechanism (B);

The 30", 36", 48" (2x24") and 60" (2x30") wide cabinet models include 6" casters; 2 swivel with total-lock brake system and 2 rigid. Proposals include an

integrated lock-in mechanism (A);

Cabinets come with standard lock (on doors also);

To add a stainless steel, galvanized steel, painted steel, steel with rubber mat or wood top,

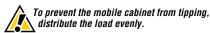
All models are factory assembled and ready to use. Doors are installed with hinges on $% \left\{ 1\right\} =\left\{ 1$ the right side. However, they can be installed on the left upon request.

IMPORTANT Drawer partitions are included in models.

NOTE

For drawers without partitioning, complete the even number following the last two digits of the model.

Ex.: R5BCD-28<u>01</u> with R5BCD-2802 without





KA, KD or MK	SEE PAGE 188
Į.	

Number of Compartme	nts (layout cod	e)								
Drawer dimensions	24" x 21"	24" x 27"	30" x 21"	30" x 27"	36" x 18"	36" x 24"	48" x 24"	48" x 27"	60" x 24"	60" x 27"
3" to 5"	12 (0308)	20 (0316)	24 (0518)	25 (0420)	24 (0518)	30 (0524)	40 (0732)	32 (0724)	70 (1356)	84 (1370)
6" to 8"	9 (0206)	12 (0209)	12 (0308)	12 (0308)	8 (0304)	12 (0308)	15 (0410)	15 (0410)	24 (0716)	21 (0614)
9" and higher	4 (0102)	6 (0104)	6 (0203)	9 (0206)	6 (0203)	9 (0206)	8 (0304)	8 (0304)	12 (0308)	12 (0308)

SEE PAGE 40

SEE

PAGE

NOTE For inside drawer dimensions.

SEE PAGES 134-135



24" Wide

Each model includes two front handles.



4 drawers

R5BCD-2801 24" x 21" x 33 1/4" R5BCG-2801 24" x 27" x 33 1/4"



R5BCD-2803 24" x 21" x 33 1/4" R5BCG-2803 24" x 27" x 33 1/4"



3 drawers

R5BCD-2805 24" x 21" x 33 1/4" R5BCG-2805 24" x 27" x 33 1/4"



R5BCD-3051 24" x 21" x 35 1/4" R5BCG-3051 24" x 27" x 35 1/4"



5 drawers

R5BCD-3053 24" x 21" x 35 1/4" R5BCG-3053 24" x 27" x 35 1/4"



5 drawers

R5BCD-3055 24" x 21" x 35 1/4" R5BCG-3055 24" x 27" x 35 1/4"



5 drawers

R5BCD-3401 24" x 21" x 39 1/4" R5BCG-3401 24" x 27" x 39 1/4"



7 drawers

R5BCD-3851 24" x 21" x 43 1/4" R5BCG-3851 24" x 27" x 43 1/4"



30" and 36" Wide

Each model includes one side handle.



1 drawer / 1 door / 1 bo	ttom sneit
--------------------------	------------

I diawoi / I d	iooi / i bottoiii siidii
R5BDD-2801	30" x 21" x 35 1/2"
R5BDG-2801	30" x 27" x 35 1/2"
R5BEC-2801	36" x 18" x 35 1/2"
R5RFF-2801	36" x 24" x 35 1/2"



4 drawers

R5BDD-2803	30" x 21" x 35 1/2"
R5BDG-2803	30" x 27" x 35 1/2"
R5BEC-2803	36" x 18" x 35 1/2"
R5BEE-2803	36" x 24" x 35 1/2"



6 drawers

o araword	
R5BDD-3001	30" x 21" x 37 1/2"
R5BDG-3001	30" x 27" x 37 1/2"
R5BEC-3001	36" x 18" x 37 1/2"
R5BEE-3001	36" x 24" x 37 1/2"



5 drawers

R5BDD-3003	30" x 21" x 37 1/2"
R5BDG-3003	30" x 27" x 37 1/2"
R5BEC-3003	36" x 18" x 37 1/2"
R5BEE-3003	36" x 24" x 37 1/2"



5 drawers

R5BDD-3005	30" x 21" x 37 1/2"
R5BDG-3005	30" x 27" x 37 1/2"
R5BEC-3005	36" x 18" x 37 1/2"
R5BEE-3005	36" x 24" x 37 1/2"



6 drawers

R5BDD-3007	30" x 21" x 37 1/2"
R5BDG-3007	30" x 27" x 37 1/2"
R5BEC-3007	36" x 18" x 37 1/2"
R5BEE-3007	36" x 24" x 37 1/2"



 $\underline{1 \ roll\text{-out shelf} \ / \ 1 \ door \ / \ 1 \ bottom \ shelf}$

R5BDD-3012	30" x 21" x 37 1/2"
R5BDG-3012	30" x 27" x 37 1/2"
R5BEC-3012	36" x 18" x 37 1/2"
B5BEE-3012	36" × 24" × 37 _{1/2} "



1 door / 1 adjustable shelf / 1 bottom shelf

R5BDD-3014	30" x 21" x 37 1/2"
R5BDG-3014	30" x 27" x 37 1/2"
R5BEC-3014	36" x 18" x 37 1/2"
R5BFF-3014	36" x 24" x 37 1/2"



1 roll-out shelf / 4 drawers

R5BDD-3015	30" x 21" x 37 1/2"
R5BDG-3015	30" x 27" x 37 1/2"
R5BEC-3015	36" x 18" x 37 1/2"
R5BEE-3015	36" x 24" x 37 1/2"



Proposals



7 drawers	
R5BDD-3801	30" x 21" x 45 1/2"
R5BDG-3801	30" x 27" x 45 1/2"
R5BEC-3801	36" x 18" x 45 1/2"
R5BEE-3801	36" x 24" x 45 1/2"



7 drawers	
R5BDD-3803	30" x 21" x 45 1/2"
R5BDG-3803	30" x 27" x 45 1/2"
R5BEC-3803	36" x 18" x 45 1/2"
R5BEE-3803	36" x 24" x 45 1/2"



4 drawers / 1 door / 1 bottom shelf		
R5BDD-3805	30" x 21" x 45 1/2"	
R5BDG-3805	30" x 27" x 45 1/2"	
R5BEC-3805	36" x 18" x 45 1/2"	
R5BEE-3805	36" x 24" x 45 1/2"	

48" and 60" Wide

Each model includes one side handle.



6 drawers	
R5BHE-3001	48" x 24" x 37 1/2"
R5BHG-3001	48" x 27" x 37 1/2"
R5BKE-3001	60" x 24" x 37 1/2"
R5BKG-3001	60" x 27" x 37 1/2"



5 drawers	
R5BHE-3003	48" x 24" x 37 1/2"
R5BHG-3003	48" x 27" x 37 1/2"
R5BKE-3003	60" x 24" x 37 1/2"
R5BKG-3003	60" x 27" x 37 1/2"



5 drawers	
R5BHE-3009	48" x 24" x 37 1/2"
R5BHG-3009	48" x 27" x 37 1/2"
R5BKE-3009	60" x 24" x 37 1/2"
R5BKG-3009	60" x 27" x 37 1/2"



5 drawers	
R5BHE-3011	48" x 24" x 37 1/2"
R5BHG-3011	48" x 27" x 37 1/2"
R5BKE-3011	60" x 24" x 37 1/2"
R5BKG-3011	60" x 27" x 37 1/2"



1 drawer / 1 double door / 1 bottom shelf	
R5BHE-3013	48" x 24" x 37 1/2"
R5BHG-3013	48" x 27" x 37 1/2"
R5BKE-3013	60" x 24" x 37 1/2"
R5BKG-3013	60" x 27" x 37 1/2"



1 roll-out shelf / 4 drawers		
R5BHE-3015	48" x 24" x 37 1/2"	
R5BHG-3015	48" x 27" x 37 1/2"	
R5BKE-3015	60" x 24" x 37 1/2"	
R5BKG-3015	60" x 27" x 37 1/2"	



48" and 60" Wide (2 x 24" and 2 x 30")

Each cabinet includes one side handle and one brace to attach the cabinets.



12 drawers	
R5DHG-3001	48" x 27" x 37 1/2"
R5DKG-3001	60" x 27" x 37 1/2"



5 drawers / 1 door / 1 bottom shelf	
R5DHG-3007	48" x 27" x 37 1/2"
R5DKG-3007	60" x 27" x 37 1/2"



8 drawers / 1 roll-out shelf R5DHG-3009 48" x 27" x 37 1/2" R5DKG-3009 60" x 27" x 37 1/2"





7 drawers / 1 door / 1 bottom shelf		
R5DHG-3803	48" x 27" x 45 1/2"	
R5DKG-3803	60" x 27" x 45 1/2"	



10 drawers	
R5DHG-3807	48" x 27" x 45 1/2"
R5DKG-3807	60" x 27" x 45 1/2"





